The Enchanting World of Gingerbread Houses Crafted from Plastic Canvas

Gingerbread houses, those iconic symbols of the holiday season, bring a touch of magic to any winter celebration. Traditionally crafted from gingerbread, these whimsical structures have captured the hearts of generations. However, in recent years, a new twist on the classic gingerbread house has emerged: houses made from plastic canvas.

Plastic canvas, a versatile and durable material, offers a unique set of advantages for gingerbread house construction. Unlike gingerbread, which can be fragile and prone to breakage, plastic canvas is sturdy and can withstand even the most enthusiastic play. Additionally, plastic canvas is easy to work with, making it an ideal material for beginners and experienced crafters alike.



Gingerbread House in Plastic Canvas by Kenneth E. Hagin

↑ ↑ ↑ ↑ 4 out of 5

Language : English

File size : 3912 KB

Text-to-Speech : Enabled

Screen Reader : Supported

Enhanced typesetting: Enabled

Print length : 29 pages

Lending : Enabled



To create a gingerbread house from plastic canvas, crafters can choose from a variety of patterns and designs. Once a pattern is selected, the first

step is to cut the individual pieces from the plastic canvas. This can be done using scissors or a craft knife. Once the pieces are cut, they are stitched together using yarn or thread. The type of yarn or thread used will depend on the desired look of the finished house.

Once the house is assembled, it is time to decorate. Plastic canvas gingerbread houses can be decorated in a variety of ways, including paint, fabric, and trims. Crafters can use their imaginations to create unique and personalized houses that reflect their own tastes and styles.

Here are some of the benefits of using plastic canvas to make gingerbread houses:


- Plastic canvas is sturdy and durable, making it a good choice for houses that will be played with.
- Plastic canvas is easy to work with, making it a good choice for beginners.
- Plastic canvas is versatile, allowing crafters to create a wide variety of designs.
- Plastic canvas houses can be decorated in a variety of ways, making them unique and personalized.


If you are looking for a fun and festive way to celebrate the holiday season, consider making a gingerbread house from plastic canvas. With a little imagination and creativity, you can create a beautiful and unique house that will be a cherished part of your family's holiday traditions for years to come.

Here are some tips for making a gingerbread house from plastic canvas:

- Choose a pattern that is appropriate for your skill level.
- Cut the plastic canvas pieces carefully.
- Stitch the pieces together securely.
- Decorate the house to your liking.

With a little effort, you can create a beautiful and unique gingerbread house from plastic canvas that will be a cherished part of your family's holiday traditions for years to come.





Gingerbread House in Plastic Canvas by Kenneth E. Hagin

↑ ↑ ↑ ↑ 4 out of 5

Language : English

File size : 3912 KB

Text-to-Speech : Enabled


Screen Reader : Supported

Enhanced typesetting : Enabled

Print length : 29 pages


: Enabled

Lending



How to Make Decisions Easily & Effortlessly: The Ultimate Guide to Happiness and Success

The Different Types of Decisions There are two main types of decisions: Simple decisions are decisions that are easy to make and have little impact on your life. For...



Lessons From Leadership Gold

Leadership is a complex and multifaceted skill that requires a combination of natural talent, hard work, and dedication. While there is no...